RoHS 2011/65/EU Effective March 2017 Supersedes March 2015

TPS DC non-indicating power distribution fuses



Cataloy symbol:

• TPS-_

Description:

TPS DC power distribution non-indicating fuses specifically designed to meet the unique needs of DC power distribution systems.

Specifications:

Ratings

- Volts 170Vdc
- Amps 1 70A
- IR 100kA

Agency information

- UL[®] Recognized, Guide JFHR2, File E56412
- RoHS Compliant
- CE

Features and benefits

 Telpower[™] fuse line is the first to be specifically designed to meet the unique needs of DC power distribution systems

BUSSMANN SERIES

- The UL Recognized ratings of 170Vdc and 100kA interrupting rating along with the fuse's current-limiting capability make this fuse ideal for overcurrent protection on existing DC distribution systems
- A unique blue label is used on all Telpower fuses to designate their DC capability
- PCB mount versions available
- Silver-plated brass ferrules
- · Glass melamine tube
- For use with Bussmann fused disconnect switch 15800.
- Spare fuseholder order catalog number TPSFH-AS.
- Printed circuit board variations available.

Catalog no. (amps)*			
Ferrule			
TPS-1	TPS-6	TPS-25	TPS-50
TPS-2	TPS-10	TPS-30	TPS-60
TPS-3	TPS-15	TPS-35	TPS-70
TPS-5	TPS-20	TPS-40	
Horizontal PCB tabs			
TPS-1L	TPS-6L	TPS-25L	TPS-50L
TPS-2L	TPS-10L	TPS-30L	TPS-60L
TPS-3L	TPS-15L	TPS-35L	TPS-70L
TPS-5L	TPS-20L	TPS-40L	TPS-70LB*
Vertical PCB tabs			
TPS-40V	TPS-50V		

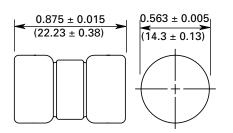
* LB = Bolt tag



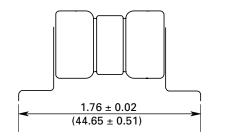
Technical Data 1002 Effective March 2017

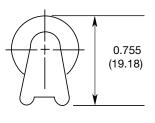
Dimensions - in (mm)

TPS-(amp)

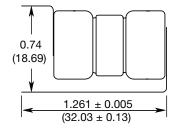


TPS-(amp)L — PCB tab

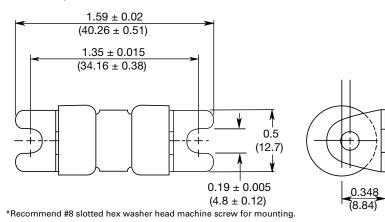


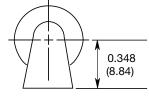


TPS-(amp)V — vertical PCB tab

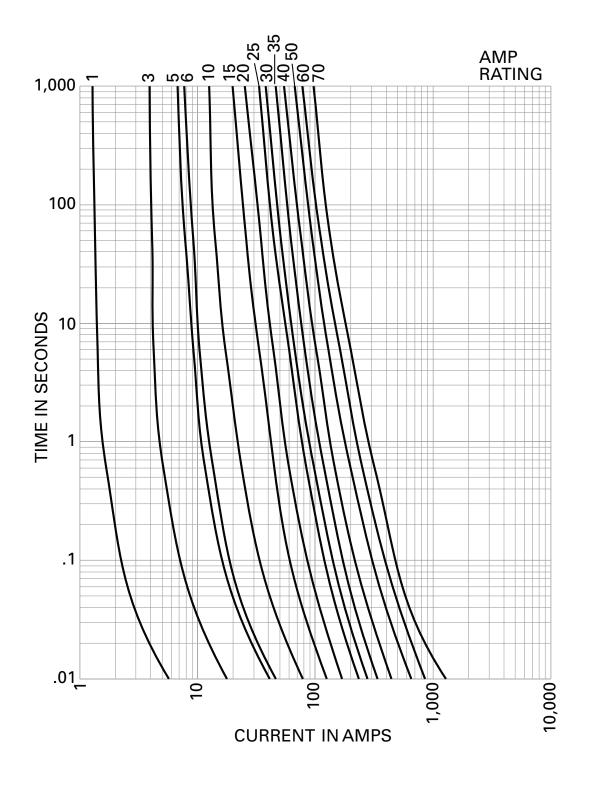


TPS-(amp)LB — bolt tab*





Time-current curves



Technical Data 5009 Effective March 2017

The only controlled copy of this data sheet is the electronic read-only version located on the Eaton network drive. All other copies of this document are by definition uncontrolled. This bulletin is intended to clearly present comprehensive product data and provide technical information that will help the end user with design applications. Eaton reserves the right, without notice, to change design or construction of any products and to discontinue or limit distribution of any products. Eaton also reserves the right to change or update, without notice, any technical information contained in this bulletin. Once a product has been selected, it should be tested by the user in all possible applications.

Eaton 1000 Eaton Boulevard Cleveland, OH 44122 Eaton.com

Bussmann Division 114 Old State Road Ellisville, MO 63021 United States Eaton.com/bussmannseries

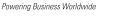
© 2017 Eaton All Rights Reserved Printed in USA Publication No. 5009 — BU-SB15146 March 2017 Eaton, Bussmann and Telpower are valuable trademarks of Eaton in the U.S. and other countries. You are not permitted to use the Eaton trademarks without prior written consent of Eaton.

UL is a registered trademark of the Underwriters Laboratories, Inc.

For Eaton's Bussmann series product information, call **1-855-287-7626** or visit: **Eaton.com/bussmannseries**

Follow us on social media to get the latest product and support information.





FAT•N